



Report of the profile of COVID-19 cases in healthcare workers in Ireland

week 48, 2020 (22/11/2020-28/11/2020) - week 12, 2021 (21/03/2021-27/03/2021)

Report prepared by HPSC on 29/03/2021

This report includes data on healthcare worker (HCW) cases of COVID-19 (all case classifications – confirmed, probable, possible) notified to the national infectious disease surveillance system (CIDR) from week 48, 2020 (22/11/2020 - 28/11/2020) to week 12, 2021 (21/03/2021-27/03/2021). Appendix A provides a summary of HCW cases of COVID-19 since the pandemic commenced in Ireland from week 10 (01/03/2020- 07/03/2020) to week 12, 2021 (21/03/2021-27/03/2021). CIDR is a dynamic information system and data are continuously validated and updated.

Healthcare worker definition

Healthcare worker status is determined both by self-classification and workplace. The definition includes anyone who self identifies as a HCW irrespective of where they work. In addition, all staff that work in any healthcare facility (includes cleaners, household staff etc.) are classified as HCWs. The category includes healthcare workers employed both by public and private providers.

Summary

From week 48, 2020 to week 12, 2021, there was a total of 164,222 COVID-19 cases reported to the national surveillance system (CIDR), 16,164 (9.8%) were healthcare workers (HCWs).

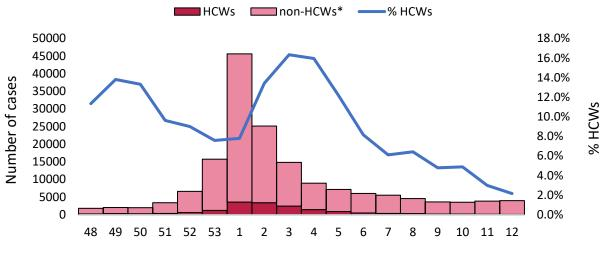
 Table 1: Summary of healthcare worker COVID-19 cases notified to HPSC, week 48, 2020 – week 12, 2021, Ireland, (n=16,164)

Characteristic of HCW COVID-19 cases	Number	%
Total number of HCW cases	16,164	100%
Median age (IQR^)	41 (30-51) years	-
Total number hospitalised	381	2.4%
The median age (IQR) of hospital inpatient	45 (32-54) years	
Total number admitted to intensive care units (ICU)	39	0.2%
The median age (IQR) of HCW in ICU	50 (44-59) years	-
Total number of deaths	7*	0.04%
The median age (range) for deaths	60 (45-65)	

^ Interquartile range.

*All confirmed COVID-19 cases.

For the period from week 48, 2020 to week 12, 2021, the median age of HCW COVID-19 cases is 41 years (range 16-80 years). The number of female cases is disproportionately high (76.5%) among HCW COVID-19 cases compared to non-HCW COVID-19 cases (49.4%), most likely due to some HCW specialities e.g. nursing, being female dominated. The HSE region with the largest proportion of HCW cases is HSE East (34.9%).



Week number

Figure 1: Healthcare worker and non-health care worker COVID-19 cases and the proportion of weekly cases identified as HCWs, notified to HPSC, week 48, 2020 – week 12, 2021, Ireland, (n=164,222)

*includes non-healthcare workers (n= 136,358) and cases with no information on HCW status (n=11,700)

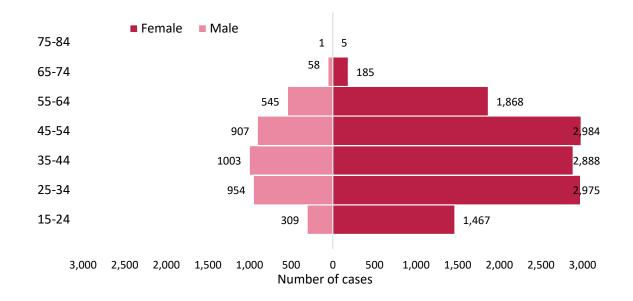


Figure 2: Distribution of healthcare worker COVID-19 cases notified to HPSC, by sex and age group, week 48, 2020- week 12, 2021, Ireland, (n= 16,149) * * Sex or age group was not available for 15 cases.

Report prepared by HPSC on 29/03/2021 www.hpsc.ie

Of the 16,164 HCW COVID-19 cases notified to HPSC between week 48, 2020 and week 12, 2021, 86 (0.5%) cases were reported in week 12, 2021.

Table 2: Health care worker COVID-19 cases notified to HPSC, by sex, age-group and HSE area, week
48, 2020- week 12, 2021, Ireland, (n= 16,164)

6, 2020 WCCK 12, 2021		Number of HCW cases (n= 16,164)	Proportion of all HCW cases (%)
Sex	Female	12,373	76.5
Age-group (years)	15-24	1,777	11.1
	25-34	3,932	24.3
	35-44	3,897	24.1
	45-54	3,893	24.1
	55-64	2,414	14.9
	65-74	243	1.5
	75-84	6	0.0
	Unknown	<5	0.0
HSE area	HSE E	5,643	34.9
	HSE M	748	4.7
	HSE MW	1,374	8.5
	HSE NE	1,894	11.7
	HSE NW	941	5.8
	HSE SE	1,736	10.7
	HSE S	2,316	14.3
	HSE W	1,512	9.4

2021, Ireland, (n=16,164)		
	HCW cases	Proportion of all
	(n=16,164)	HCW cases (%)
		24.7
		24.3
-		6.2
		4.2
-		4.0
-	401	2.5
Pharmacy worker	364	2.3
Social work	340	2.1
Porter	191	1.2
Physiotherapist	138	0.9
Paramedic	132	0.8
Other HCW	2,038	12.6
Unknown	2,287	14.2
Acute Hospital	4,577	28.2
		22.0
		8.1
	811	5.0
Centre for disabilities	555	3.4
GP surgery	266	1.7
	222	1.4
-	137	0.9
•		0.4
		9.7
-		19.2
	Healthcare assistant Nurse Admin/Clerical worker Doctor Catering/Kitchen worker Cleaning/household staff Pharmacy worker Social work Porter Physiotherapist Paramedic Other HCW Unknown Acute Hospital Nursing Home Community services Community Hospital/LSU	Number of HCW cases (n=16,164)Healthcare assistant4,008Nurse3,943Admin/Clerical worker998Doctor673Catering/Kitchen worker651Cleaning/household staff401Pharmacy worker364Social work340Porter191Physiotherapist138Paramedic132Other HCW2,038Unknown2,287Acute Hospital4,577Nursing Home3,551Community services1,310Community Hospital/LSU811Centre for disabilities555GP surgery266Mental Health Facility222Hospice137Homeless - hub/hostel/hotel68Other HCW place of work1,564

Table 3: Healthcare worker COVID-19 cases notified to HPSC, by HCW role and work location, week48, 2020 - week 12, 2021, Ireland, (n=16,164)

	k 12, 2021, freiand, (n=16,164)	Number of HCW cases (n=16,164)	Proportion of all HCW cases (%)
Ethnicity	White	11,844	73.2
	Indian subcontinent	1,256	7.8
	Black African	734	4.5
	Mixed background	130	0.8
	Black other	59	0.4
	Roma	51	0.3
	Chinese	40	0.3
	Irish Traveller	39	0.2
	Other	769	4.8
	Unknown	1,242	7.7
Country of			
birth	Ireland	9,487	58.6
	India	1,105	6.8
	Philippines	577	3.6
	Nigeria	407	2.5
	Poland	351	2.2
	Romania	202	1.3
	Brazil	136	0.8
	Pakistan	103	0.6
	Other	1,184	7.4
	Unknown	2,612	16.2

Table 4: Healthcare worker COVID-19 cases notified to HPSC, by ethnicity and country of birth, week48, 2020- week 12, 2021, Ireland, (n=16,164)

Of all HCW COVID-19 cases reported between week 48, 2020 and week 12, 2021, 6,122 (37.9%) were linked to outbreaks. Data are continuously validated and updated, therefore further reported cases may be linked to outbreaks.

Table 5: COVID-19 cases in HCW notified to HPSC, linked to outbreaks by outbreak location, week48, 2020 - week 12, 2021, Ireland, (n=16,164)

Outbreak location	Number of HCW cases (n= 16,164)	Proportion of all HCW cases (%)
Nursing home	3,036	18.8
Hospital	1,050	6.5
Residential institution	886	5.5
Comm. Hosp/Long-stay unit	320	2.0
Private house	307	1.9
Other healthcare service	274	1.7
Extended family	78	0.5
Workplace	61	0.4
Community outbreak	23	0.1
Other	87	0.5
Not linked to outbreak	10,042	62.1

Table 6: Healthcare worker COVID-19 cases notified to HPSC, by mode of transmission, week 48,2020 - week 12, 2021, Ireland, (n=16,164)

		Number of HCW cases (n=6,164)	Proportion of all HCW cases (%)
Mode of			
transmission	Healthcare setting acquired: staff	6,353	39.4
	Close contact with a known confirmed case	3,929	24.3
	Community transmission	2,577	15.9
	Healthcare setting acquired: patient	225	1.4
	Travel related	83	0.5
	Under investigation	2,997	18.5

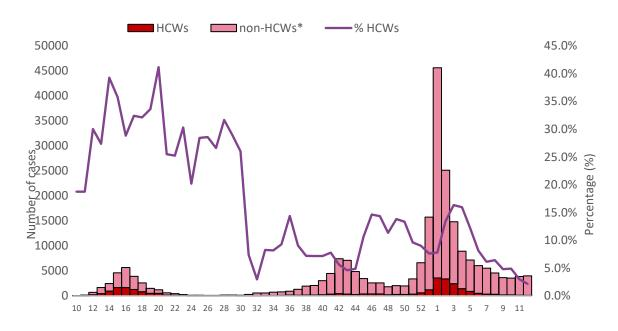
Appendix A

From week 10, 2020 to week 12, 2021, there was a total of 235,115 COVID-19 cases reported to the national surveillance system (CIDR), 28,093 (11.9%) were healthcare workers (HCWs).

 Table A: Summary of healthcare worker COVID-19 cases notified to HPSC, week 10 2020 - week 12, 2021, Ireland, (n= 28,093)

Characteristic of HCW COVID-19 cases	Number	%
Total number of HCW cases	28,093	100%
Median age (IQR)	41 (30-51) years	-
Total number hospitalised	775	2.8%
The median age (IQR) of hospital inpatient	45 (33-54) years	
Total number admitted to ICU	99	0.3%
The median age (IQR) of HCW in ICU	51 (44-59) years	-
Total number of deaths	15*	0.05%
The median age (range) for deaths	59 (30-65) years	-

*All confirmed COVID-19 cases.



*includes non-healthcare workers (n= 186,414) and cases with no information on HCW status (n= 20,608)

Figure A: Healthcare worker and non-health care worker COVID-19 cases notified to HPSC, week 10 2020 -week 12, 2021, Ireland, (n=235,115)

Acknowledgements

Sincere thanks are extended to all those who are participating in the collection of data and reporting of data used in these reports. This includes the HSE COVID-19 Contact Management Programme (CMP), staff in ICU units, notifying clinicians, laboratory staff, public health doctors, nurses, surveillance scientists, microbiologists and administrative staff.